FY 2024 Special Japanese Language Course

Application Guidelines

For Additional Application Information

1. Office of Special Japanese Language Course Meikai University, Akemi 1-chome, Urayasu-shi, Chiba Prefecture 279-8550 Tel: 047-355-6918, Fax: 047-355-5183

E-mail: bekka@meikai.ac.jp

2. Office Hours

Weekdays: 9:00 a.m. to 12:00 p.m. and 1:00 to 4:00 p.m.

Table of Contents

1	Schedule (from Application to Admission)	1
2	Process Flow: From Application to Arrival in Japan	1
3	Application	2
	1. Application Requirements	2
	2. Application Materials	2
	(1) Documents to be provided by the applicant	2
	(2) Documents to be provided by the financial provider	
	(3) Other	
	3. Entrance Exam Fee	5
	4. Application Procedures	
	5. Where to Submit Application Materials	
	6. Important Notes When Applying	
4	Selection	7
	1. Selection Method	7
	2. Notification of Admission or Rejection	7
5	Enrollment Procedures	7
	1. Enrollment Forms and Payments of Academic Fees, Etc	7
	(1) Letter of commitment and letter of guarantee	7
	(2) Payments of academic fees, etc	7
	(3) Methods of payment for academic fees, etc.	7
	(4) Bank balance certificate or equivalent document from the applicant's financial provider	
	(to be submitted only by successful applicants living in Japan)	8
	2. Important Notes regarding Enrollment Procedures	8
	Forms	
	- Forms prescribed by Meikai University	
	(a) Meikai University Special Japanese Language Course application form	
	(b) Health certificate	
	(c) Contact person residing in Japan	
	(d) Payment plan for expenses (to be submitted by Special Japanese Language Coapplicants applying in Japan)	urse
	- Forms prescribed by the Ministry of Justice	
	(a) Application for Certificate of Eligibility (completed by the applicant)	
	(b) Resume (for certificate application; for students)	
	(c) Agreement to pay expenses	

For Additional Application Information

1. Office of Special Japanese Language Course Meikai University, Akemi 1-chome, Urayasu-shi, Chiba Prefecture 279-8550 Tel: 047-355-6918, Fax: 047-355-5183

E-mail: bekka@meikai.ac.jp

2. Office Hours

Weekdays: 9:00 a.m. to 12:00 p.m. and 1:00 to 4:00 p.m.



1

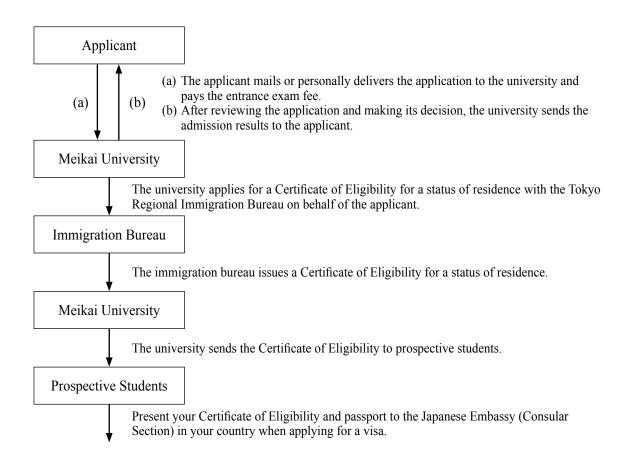
Schedule (from Application to Admission)

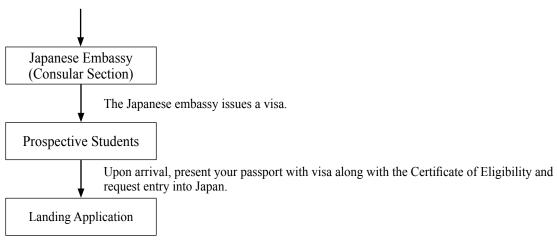
		Spring Enrollment		Fall Enrollment		
Category	Schedule A Applicants overseas and in Japan	Schedule B Applicants overseas and in Japan	Schedule C Applicants in Japan	Schedule D Applicants overseas and in Japan	Schedule E Applicants in Japan	
Admission Capacity		40		25		
Application Period	Sep. 4 (Mon.) through 22 (Fri.), 2023	Oct. 16 (Mon.) through Nov. 7 (Tue.), 2023	Feb. 5 (Mon.) through 26 (Mon.), 2024	Apr. 1 (Mon.) through 19 (Fri.), 2024	July 1 (Mon.) through 29 (Mon.), 2024	
Notification of Acceptance	Oct. 3 (Tue.), 2023	Nov. 21 (Tue.), 2023	Mar. 5 (Tue.), 2024	May 9 (Thu.), 2024	Aug. 20 (Tue.), 2024	
Admission Procedure Period	Oct. 4 (Wed.) through 13 (Fri.), 2023 Nov. 22 (Wed.) through Dec. 1 (Fri.), 2024 Mar. 6 (Wed.) through 15 (Fri.), 2024		May 10 (Fri.) through 20 (Mon.), 2024	Aug. 21 (Wed.) through 30 (Fri.), 2024		
Entrance Ceremony	Early April 2024 (scheduled)		Mid-September 2024 (scheduled)			

2


Process Flow: From Application to Arrival in Japan

To enter Japan for educational purposes, the individual must obtain a Certificate of Eligibility for a status of residence and a visa. Meikai University will complete procedures to apply for a Certificate of Eligibility for a status of residence, which is needed to enter Japan, with the Tokyo Regional Immigration Bureau on behalf of any newly admitted student. The procedures that international students will need to follow, from admission to entry into Japan, are outlined below:





The visa status and length of stay are determined, and the following text will be stamped in Japanese and English into the passport.



Note: Be sure to enter Japan on a "Student" visa.

3 Application

1. Application Requirements

- (1) Individuals who have completed twelve years of ordinary school education or the equivalent outside of Japan
- (2) In addition to (1), individuals are required to have 150 hours or more of Japanese-language training (and preferably have passed N5 or higher of the Japanese-Language Proficiency Test, Level F or higher of the J. TEST, or Level 5 or higher of the NAT-TEST).
 - Note: Those who live in areas where Chinese characters are not used as part of the language (i.e., outside of China, Taiwan, or South Korea) are required to have passed N4 of the Japanese-Language Proficiency Test.
- (3) If an individual attending a Japanese-language educational institution in Japan applies for admission, (2) is not necessary. However, his/her grades and attendance rate at that institution need to meet established standards (generally meaning that the applicant should have passing grades [60% or higher] with an attendance record of 90% or higher).
 - Notes: 1. Individuals who have spent more than one year enrolled in a Japanese-language educational institution in Japan are not eligible to apply.
 - 2. Individuals who are in Japan on a short-term (tourist) visa will not be recognized as applicants applying from within Japan.

2. Application Materials

(1) Documents to be provided by the applicant

	Application Materials	Instructions		
1	Meikai University Special Japanese Language Course application form	This form is to be completed by the applicant.		
2	Diploma or certificate of graduation (or expected graduation) from the applicant's high school	Be sure to submit the original. (It will be returned at a later date.) Notarization is not needed.		
3	High school transcript	A document showing the applicant's grades for each school term needs to be submitted.		
4	Four photos (4 cm high × 3 cm wide)	Photos need to be in full color, glossy, taken from the front, with no hat or background, and taken within the past three months.		

5	Passport copy (if you have a valid passport)		 Submit a copy of the page showing applicant's name, nationality, passport number, issuing date, and photo. If you apply from Japan, please also submit a copy of the page displaying your landing permission sticker. 		
6	Contact person residing in Japan		Please submit this form only if you have a contact person in Japan.		
7	For new a	A document showing the applicant's Japanese-language ability (a or b)	a. A certificate showing the test results of a Japanese-language exam, such as the Japanese-Language Proficiency Test, needs to be submitted. (It will be returned at a later date.) b. A document showing the applicant's Japanese-language proficiency issued by a Japanese-language educational institution needs to be submitted.		
8	ırrivals	Application for a Certificate of Eligibility for a status of residence	The prescribed form issued by the Ministry of Justice is to be completed by the applicant.		
9	For new arrivals to Japan only	Resume (for certificate application; for students)	The prescribed form issued by the Ministry of Justice is to be completed by the applicant. If section 13 of the resume form, in which you need to write the reason for applying, is completed in any language other than Japanese, a Japanese translation of that text must be attached.		
10		Health certificate	Please use the prescribed form issued by Meikai University.		
11	For applicants applying in Japan only	Transcript from a Japanese- language educational institution	A document showing the applicant's Japanese grades, attendance rate up to the month prior to applying to Meikai University (based on the total number of class hours), and period of enrollment needs to be submitted.		
12	licants applying Japan only	Copy of residence record (juminhyo)	Submit a document showing your visa status and length of stay (one that does not list your My Number [individual number]).		
13	Ħ.	Payment plan for expenses	Provide details on how the expenses will be covered.		

- Notes: 1. Individuals who have graduated or expect to graduate from a university (or junior college) should submit their certificates of graduation (or expected graduation) or diploma, and transcripts.
 - 2. Currently enrolled students should submit enrollment certificates and transcripts from the schools in which they are enrolled.
 - 3. Provide contact information for the school you graduated from in your country (telephone number, fax number, and address).
 - 4. Chinese applicants must submit copies of all pages of the family registry of the applicant and all of his/her family members.
- (2) Documents to be provided by the financial provider (the person responsible for the applicant's expenses; required if the applicant is a new arrival in Japan)
 - (a) If the applicant's parents or other relatives are going to send money from abroad to cover the applicant's academic and living expenses

	Documents	Instructions		
1	Agreement to pay expenses (prescribed form issued by the Ministry of Justice)	This form is to be completed by the applicant's financial provider.		
2	Bank balance certificate	A certificate showing the balance of the financial provider's account at a bank or other financial institution and a copy of his/her bank passbook for the past one year showing the accumulation of his/her assets need to be submitted. Chinese financial providers are to provide copies of their bankbooks showing their fixed-term deposits as well.		

3	Certificate of employment or occupation	A certificate of employment (showing the address of the company and the name of the company's representative) needs to be submitted. If the financial provider is a company manager or self-employed, he/she will need to provide a certified copy of his/her business registration.
4	Wage certificate, tax payment certificate, etc.	Please submit a document certifying the personal income of the financial provider (for the past one year). Chinese financial providers should submit tax payment certificates.
5	Document verifying the parent- child or other family relationship	A document verifying the applicant's familial relationship to the financial provider needs to be submitted. Chinese financial providers should submit official documents certifying their familial relationships to the applicants and copies of all pages of their family registers.

(b) If a resident of Japan is paying the applicant's academic and living expenses

	Documents	Instructions		
1	Agreement to pay expenses (prescribed form issued by the Ministry of Justice)	This form is to be completed by the applicant's financial provider.		
2	Bank balance certificate	A certificate showing the balance of the financial provider's account at a bank or other financial institution needs to be submitted. Please submit materials (a copy of the financial provider's bank passbook) clearly showing how that balance was accumulated.		
3	Certificate of employment or occupation	A certificate of employment (showing the address of the company and the name of the company's representative) needs to be submitted. If the financial provider is a company manager or self-employed, he/she will need to provide a certified copy of his/her business registration.		
	Certificate of the financial provider's annual income	Please submit one of the following:		
4	(a) Certificate of municipal resident's tax	Document showing total income and dependent family members (for the past one year)		
	(b) Tax payment certificate issued by the tax office	Certificate types 1 and 2 for the past one year		
5	Document verifying the parent-child or other family relationship	A copy of residence record of the financial provider (one that does not list the My Number [individual number]) and a document verifying his/her family relationship to the applicant needs to be submitted. Chinese financial providers should provide official certificates indicating their family relationships to the applicants.		

(c) If the applicant is responsible for his/her own academic and living expenses

	Documents	Instructions		
1	Bank balance certificate	A certificate showing the balance of the applicant's account at a bank or other financial institution and a copy of his/her bank passbook for the past one year showing the accumulation of his/her assets need to be submitted. Chinese applicants are to provide copies of their bankbooks showing their fixed-term deposits as well.		
2	Wage certificate, tax payment certificate, etc.	Please submit a document verifying your income.		
3	Certificate related to any scholarship received	If you have received a scholarship, you will need to submit a document indicating the amount received and the period of the scholarship.		

(3) Other

- (a) If the form is completed in a language other than Japanese, it must be accompanied by a Japanese translation.
- (b) Meikai University will apply for a Certificate of Eligibility for a status of residence, which is needed to enter Japan, with the Tokyo Regional Immigration Services Bureau on behalf of any newly admitted student. Please be aware that this means that the university will submit necessary documents contained in the applicant's application materials to the immigration bureau.

3. Entrance Exam Fee

¥ 20,000

Be sure to pay this fee during the application period.

(1) If sending the fee from within Japan

(a) If you send your application materials by mail, transfer the fee via electronic transfer from the nearest branch of your financial institution (excluding post offices). Be sure your name is on the transfer.

If you bring your application to the office in person, you will be required to pay the fee in cash at the counter of the office.

- (b) Bank transfer fees are the responsibility of the applicant.
- (c) After completing the transfer, affix a copy of the validated portion of the transfer slip to your application materials.
- (d) Be sure to keep the original validated portion in a safe place.

(2) If sending the fee from overseas

- (a) Transfer the \(\frac{\pma}{2}\)0,000 entrance exam fee to the designated bank account and be sure your name is on the transfer.
- (b) Remittance fees are the responsibility of the applicant. (Fees are charged both in the applicant's country and in Japan.)
- (c) After completing the transfer, affix a copy of the validated portion of the transfer slip (or an equivalent document verifying the transfer) to your application materials.

(3) Entrance exam fees are to be paid into the following account:

Bank name Mizuho Bank, Ltd.		みずほ銀行	
Branch	Nishikasai Branch	西葛西支店	
Branch no.	561		
Bank address	5-6-2 Nishikasai, Edogawa-ku, Tokyo 163-0088, Japan	〒 163-0088 日本国東京都江戸川区西葛西 5-6-2	
Account name	Meikai University	ガク)メイカイダイガク	
Account type	Savings account	普通預金	
Account no.	1315529		
SWIFT code	МНСВЈРЈТ		

(4) Once paid, entrance exam fees will not be refunded for any reason.

4. Application Procedures

Gather all application materials (documents the applicant must provide and documents the financial provider must provide), place them in an envelope, and submit them either by mail (must be received by the deadline) or in person during the application period to the Office of the Special Japanese Language Course.

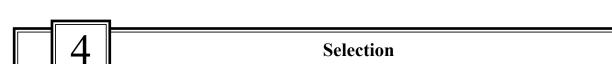
- (1) Bringing applications to the office in person (applicants living in Japan should bring their applications to the office in person.)
 - Office hours are as follows (if you bring in your application on a Saturday, please call in advance and make an appointment.):
 - Weekdays: 9:00 a.m. to 12:00 noon and 1:00 to 4:00 p.m.
 - Entrance exam fees should be paid in cash at the counter of the office.
- (2) Sending applications to the office by mail
 - (a) If sending applications from within Japan, please use simplified registered mail.
 - (b) If sending applications from overseas, please use EMS delivery.
- 5. Where to Submit Application Materials

Meikai University Special Japanese Language Course

Akemi 1 Urayasu-shi, Chiba-ken 279-8550 Japan

- 6. Important Notes When Applying
 - (1) If you have ever applied for a Certificate of Eligibility for a status of residence and been denied, you are not eligible to apply for admission.
 - (2) All application materials submitted should have been issued within the past three months.
 - (3) Applications will not be accepted either before or after the designated application period.
 - (4) Incomplete documents will not be accepted.
 - (5) If your academic background, Japanese-language training history, place of origin, or any other information in your application materials is found to be false, your admission will be revoked.
 - (6) Once submitted, applications will not be returned for any reason.
 - (7) Some applicants may be asked to submit additional documents not included in the standard application materials.

Also, please note that personal information provided in relation to the procedures outlined in these application guidelines will not be used for any purpose other than screening applicants, submitting applications to the Immigration Bureau on the applicant's behalf, and communicating with the applicant and his/her financial provider.



English

- Selection Method
 Students will be selected based on their application materials.
- Notification of Admission or Rejection
 Admission results will be mailed to applicants.
 Inquiries from applicants regarding their admission statuses will not be answered

5

Enrollment Procedures

Enrollment information guidebooks will be sent to applicants who are accepted. The guidebooks describe enrollment procedures that need to be completed during the prescribed enrollment period.

- 1. Enrollment Forms and Payments of Academic Fees, Etc.
 - (1) Letter of commitment and letter of guarantee (prescribed form issued by the university)
 - (2) Payment of academic fees, etc.
 - (a) Fee amounts (annual)

Category	Enrollment Second Procedures Semester		Total	
Admission Fee	¥ 100,000	_	¥ 100,000	
Tuition	¥ 250,000	¥ 250,000	¥ 500,000	
Personal Accident Insurance for Students Pursuing Education and Research	¥ 650	_	¥ 650	
Total	¥ 350,650	¥ 250,000	¥ 600,650	

Note: The costs of books and materials are not included in tuition.

(b) Payment deadlines

Catagory	Spring Admission		Fall Admission		Amount	
Category	Schedule A	Schedule B	Schedule C	Schedule D	Schedule E	Amount
Enrollment Deadline	Oct. 13, 2023	Dec. 1, 2023	Mar. 15, 2024	May 20, 2024	Aug. 30, 2024	¥ 350,650
Second Semester Payment Deadline		Oct. 31, 2024		Apr. 30	0, 2025	¥ 250,000

- (3) Methods of payment for academic fees, etc.
 - (a) If sending funds from within Japan

Take the university's prescribed transfer request form and some form of identification to your nearest financial institution and transfer your payment by the enrollment deadline. Bank transfer fees are the responsibility of the successful applicant.

(b) If sending funds from overseas

Send the ¥ 350,650 in academic fees, etc., to the designated account by the enrollment deadline. Be sure your name is on the transfer. (Detailed information on the designated account will be provided during the enrollment procedure period.) Remittance fees are the responsibility of the successful applicant.

(4) Bank balance certificate or equivalent document from the applicant's financial provider (to be submitted only by successful applicants living in Japan)

2. Important Notes regarding Enrollment Procedures

- (1) Incomplete documents will not be accepted.
- (2) If any information on your enrollment documents is found to be false, your admission will be revoked.
- (3) If enrollment procedures are not completed by the deadline, the applicant will be treated as having rejected the offer of admission.
- (4) Once paid, academic fees and other payments will not be refunded for any reason except the denial of an application for a Certificate of Eligibility for a status of residence or other circumstances that prevent the applicant from entering Japan.
- (5) If there is a possibility that you will not be able to complete enrollment procedures on time for any reason, be sure to inform the university before the enrollment deadline. After the deadline, the university does not accept any request for a deadline extension.
- (6) Those who receive offers of admission should bring their admission letters, passports, residence card, and national health insurance cards to the Office of Special Japanese Language Course of the university by March 31, 2024, for spring admission or by September 5, 2024, for fall admission.